
## PLANO LED EVO 595MM 3400LM 830 IP40/20 II KL. PS WHITE (35W)

**DETAILED CARD** 





Versatile LED luminaire characterized by low profile with smooth and elegant design, for recessed modular ceiling systems. Luminaire with built-in energy saving LED light source, made from aluminium (white colour), equipped with multilayer PS diffuser OPAL or PRM providing perfect light dispersion and low glare (UGR<19 for PRM). Mounting method: recessed and surface mounted - using a frame (available as an accessory).

### APPLICATION

Luminaire for indoor application in offices (studies, conference rooms) or general use in representative areas. Unique design and perfect lighting parameters alow applying PLANO LED EVO as the main light source even when the work requires eyesight concentration. It is appropriate for new applications as well as for replacing conventional T8 & T5 fittings with energy-saving LED solutions. Designed to be mounted in modular ceiling 600x600.

#### **TECHNICAL PARAMETERS**

Index:	552298
Ingress protection:	IP40/IP20
Impact resistance:	IK07
Nominal power [W]:	35
Luminous flux [lm]*:	3400
Colour rendering index:	>80
SDCM:	≤3
Energy efficiency class:	F
Material of the body:	aluminium
Diffuser material:	PS



# PLANO LED EVO 595MM 3400LM 830 IP40/20 II KL. PS WHITE (35W)

**DETAILED CARD** 


#### **TECHNICAL PARAMETERS TABLE**

Index:	552298
EAN:	5905963552298
Light source:	LED module
Nominal power [W]:	35
Rated power of the luminaire [W]:	35
Supply voltage [V]:	220-240
Frequency [Hz]:	50 - 60
Luminous flux [lm]:	3400
Luminous efficacy [lm/W]:	97
Energy efficiency class:	F
Electrical protection class:	II
Colour temperature [K]:	3000
Colour rendering index:	>80
SDCM:	≤3
Power factor:	0.90
Diffuser material:	PS
Diffuser type:	OPAL
Diffuser colour:	white

Material of the body:	aluminium
Colour of the body:	white
Dimensions (H/W/T/S) [mm]:	595/595/9
Impact resistance:	IK07
Ingress protection:	IP40/IP20
Mounting version:	recessed, surface
Working temperature [°C]:	from -20 to +35
Net weight of the luminaire [kg]:	1.650
Category type:	louvres
LED lifespan L70B50 [h]:	54000
LED lifespan L80B20 [h]:	45000
LED lifespan L90B10 [h]:	22000
Photobiological safety:	Risk Group 1 (no photobiological hazard under normal behavioral limitation)
Warranty [years]:	5
Warranty [years]:	5
CE certificate:	114/2020
Manual:	Download PDF
PZH certificate:	B-BK-60212-0295/20

### **TECHNICAL DETAILS**





PLANO LED EVO 1

PLANO LED EVO DETAL 2




## PLANO LED EVO 595MM 3400LM 830 IP40/20 II KL. PS WHITE (35W)

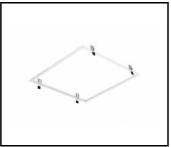
**DETAILED CARD** 

#### **ACCESSORIES AVAILABLE**

index	Name
314766	PLANO LED Frame for surface mounting CLICK type (600mm x 600mm x 43mm)
999543	Plasterboard recessing kit 630x630 white
552397	PLANO LED EVO - plasterboard clip set (4pcs)
552403	PLANO LED EVO - hanging string set (4pcs)
552410	PLANO LED EVO - surface frame 600x600
552427	PLANO LED EVO - surface frame 1200x300



PLANO LED Frame for surface mounting CLICK type (600mm x 600mm x 43mm) (314766)



Plasterboard recessing kit 630x630 white (999543)

Card creation date: 09 April 2021

The company reserves the right to make design changes or upgrades in the presented product. Product data sheet does not constitute an offer. \* Parameter tolerance is +/- 10%

