
Motion detector

**IS 180-2** black EAN 4007841 603113 Article number 603113





### **Function description**

Homeowner's darling. Infrared wall sensor IS 180-2, for indoors and out, ideal for expansive building fronts and driveways, corner wall bracket for corner mounting available as accessory, 180° angle of coverage, reach can be set up to 12 m or up to 5 m, selectable time and twilight threshold, detection zone can be customised with shrouds.

### **Technical specifications**

Dimensions (L x W x H)	56 x 76 x 120 mm	LED lamps < 2 W	16 W
Manufacturer's Warranty	3 years	LED lamps > 2 W < 8 W	64 W
Settings via	Potentiometers	LED lamps > 8 W	64 W
With remote control	No	Capacitive load in µF	132 μF
Version	black	Sensor Technology	Passive infrared
PU1, EAN	4007841603113	Mounting height	1,80 – 4,00 m
Туре	Motion detectors	Mounting height max.	4,00 m
Application, place	Indoors, Outdoors	Optimum mounting height	2 m
Application, room	outdoors, front door, all round the building, terrace / balcony, courtyard	Detection angle	180 °
		Angle of aperture	90 °
Calavia	& driveway	Sneak-by guard	Yes
Colour	black	Capability of masking out individual	
Colour, RAL	9005	segments	Yes
Includes corner wall mount	No	Electronic scalability	No
Installation site	wall, corner	Mechanical scalability	No
Installation	Surface wiring, Wall, corner	Reach, radial	r = 1.5 m (4 m²) / r = 3 m (14 m²)
IP-rating	IP54	Reach, tangential	r = 5 m (39 m²) / r = 12 m (226 m²)

03.2023 Page 1 from 3





black EAN 4007841 603113 Article number 603113



# **Technical specifications**

Protection class	II
Ambient temperature	-20 - 50 °C
Material	Plastic
Mains power supply	230 V / 50 Hz
Switching output 1, resistive	1000 W
Switching output 1, number of LEDs / fluorescent lamps	6 pcs.
Fluorescent lamps, electronic ballas	t1000 W
Fluorescent lamps, uncorrected	500 VA
Fluorescent lamps, series-corrected	406 VA
Fluorescent lamps, parallel- corrected	406 VA
Switching output 1, low-voltage halogen lamps	1000 VA

Switching zones	504 switching zones
Twilight setting	2 – 2000 lx
Time setting	5 s – 15 Min.
Basic light level function	No
Main light adjustable	No
Twilight setting TEACH	No
Constant-lighting control	No
Interconnection	Yes
Type of interconnection	Master/master
Interconnection via	Cable

## Accessories

EAN 4007841 085148

Corner wall mount for IS 180-2, IS 2180-2 and IS 2180 ECO

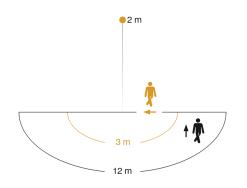


IS 180-2

black EAN 4007841 603113 Article number 603113

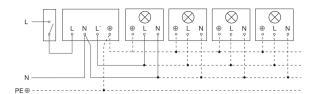


# **Detection Zone**

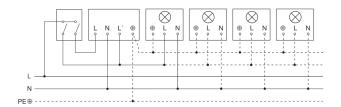


Mögliche Montagehöhe: 1,80 m – 4,00 m Orange: radial Schwarz: tangential

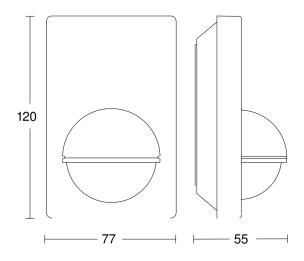
## Light without neutral conductor



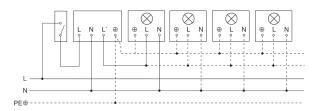
# Connection using two-circuit switch for manual and automatic operation



Dimension Drawing



# Light with neutral conductor



Circuit diagram Connection via a changeover switch for continuous and automatic operation

