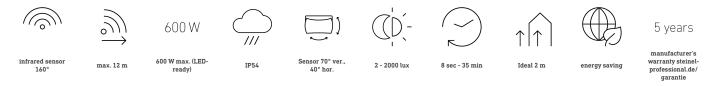
Motion detector - Professional Line

IS 2160 ECO

EAN 4007841 606015 Article number 606015







Function description

This one sees everything. Infrared motion detector IS 2160 ECO for indoors and out, ideal for entrances and the smaller-size property, ideal installation height 2 m, 160° angle of coverage, max. reach 12 m (tangential), selectable time and twilight threshold, turns through 40° and tilts through 70°.

Technical specifications

78 x 113 mm	LED lamps > 2 W < 8 W	64 W
ars	LED lamps > 8 W	64 W
ntiometers	Capacitive load in µF	88 µF
	Sensor Technology	Passive infrared
e	Mounting height	1,80 – 3,00 m
7841606015	Mounting height max.	3,00 m
on detectors	Optimum mounting height	2 m
oors, Indoors	Detection angle	160 °
outdoors, front door, all round the Application, room 9 datasets	Angle of aperture	40 °
	Sneak-by guard	No
,	Capability of masking out individual segments	Yes
)	Electronic scalability	No
	Mechanical scalability	No
	Reach, radial	r = 3 m (13 m ²)
ace wiring, Wall	Reach, tangential	r = 12 m (201 m ²)
	Switching zones	260 switching zones
- +50 °C	Twilight setting	2 – 2000 lx
	ding, terrace / balcony, courtyard iveway e)	ars LED lamps > 8 W ars Capacitive load in µF sensor Technology Mounting height r841606015 Mounting height max. on detectors Optimum mounting height loors, Indoors Detection angle oors, front door, all round the Angle of aperture Sneak-by guard Sneak-by guard Capability of masking out individual segments Segments D Electronic scalability Reach, radial Reach, tangential Switching zones Switching zones

https://www.steinel.de

Subject to technical modifications

02.2023 Page 1 from 3

IS 2160 ECO white EAN 4007841 606015

Article number 606015



Technical specifications

Material	Plastic
Mains power supply	230 – 240 V / 50 Hz
Switching output 1, resistive	600 W
Switching output 1, number of LEDs / fluorescent lamps	4 pcs.
Fluorescent lamps, electronic ballas	t430 W
Fluorescent lamps, uncorrected	500 VA
Fluorescent lamps, series-corrected	1 406 VA
Fluorescent lamps, parallel- corrected	406 VA
Switching output 1, low-voltage halogen lamps	500 VA
LED lamps < 2 W	16 W

Time setting	8 s – 35 Min.
Basic light level function	No
Main light adjustable	No
Twilight setting TEACH	No
Constant-lighting control	No
Interconnection	Yes
Type of interconnection	Master/master
Interconnection via	Cable

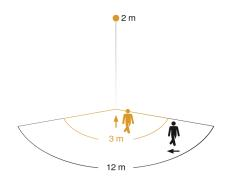
Motion detector - Professional Line

IS 2160 ECO

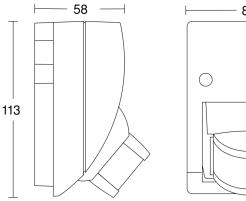
white EAN 4007841 606015 Article number 606015

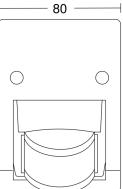


Detection Zone



Dimension Drawing





Mögliche Montagehöhe: 1,80 m - 3,00 m

Circuit diagram

Orange: radial Schwarz: tangential

